

# Cisco WAP581 Wireless-AC Dual Radio Wave 2 Access Point with 2.5GbE LAN

High-Performance, Easy-to-Deploy, Highly Secure Wireless Connectivity for Indoor Spaces

# **Highlights**

- Provides cost-effective 802.11ac Wave 2 connectivity with speeds up to 2.8 Gbps
- Supports 4 x 4 multi-user multiple-input, multiple-output (MU-MIMO) technology on 5.0-GHz radio and 3 x 3 MIMO technology on 2.4-GHz radio for maximum performance
- Supports Dual Gigabit Ethernet (2.5G and 1G) LAN with Energy Efficient Ethernet and link aggregation
- Supports both Power over Ethernet (PoE) and AC power with external power adapter
- Provides Integrated Wireless Spectrum Analysis tool, which allows detection of the nearby Radio
   Frequencies interference for easy troubleshooting
- · Offers captive portal that enables highly secure guest access with customized roles and rights
- Offers Single Point Setup, which requires no controller, for easy, cost-effective deployment of multiple access points
- Works with Cisco<sup>®</sup> FindIT Management platform a software for managing and monitoring your Cisco 100-500 serios products
- Works right out of the box with easy installation and simple web-based configuration and wizard

#### **Product Overview**

Today Wi-Fi is the primary way for mobile access; small to medium-sized businesses are now looking for simple, yet easy-to-deploy Wi-Fi networks where they can provide the best experience to their employees and customers. To stay productive, they need dependable, business-class access to network applications throughout the office. The Cisco WAP581 Wireless-AC Dual Radio Wave 2 Access Point with 2.5GbE LAN provides a simple, cost-effective way to extend highly secure, high-performance mobile networking to your employees and guests, so they can stay connected anywhere in the office, regardless of what mobile devices they use.

The Cisco WAP581 Wireless-AC Dual Radio Wave 2 Access Point with 2.5GbE LAN uses concurrent dual-band radio for improved coverage and user capacity. The 4 x 4 MU-MIMO technology on the 5.0-GHz radio and 3 x 3 MIMO on the 2.4-GHz radio allow the access point to run at maximum performance and deliver better user experience. Two Gigabit Ethernet LAN interfaces, one with 2.5 Gigabit Ethernet and the second with 1 Gigabit Ethernet with PoE facilitate flexible installation and reduce cabling and wiring costs. Intelligent quality-of-service (QoS) features let you prioritize bandwidth-sensitive traffic for voice-over-IP (VoIP) and video applications.

To provide highly secure guest access to visitors and other users, Cisco WAP581 Wireless-AC Dual Radio Wave 2 Access Point with 2.5GbE LAN supports a captive portal with multiple authentication options and the ability to configure rights, roles, and bandwidth. A customized guest login page lets you present a welcome message and access details, and reinforces your brand with company logos.

The access points are easy to set up and use, with an intuitive wizard-based configuration to get you operational in minutes. An attractive design with flexible mounting options allows the access points to smoothly blend into any small or medium-sized business environment.

To enhance reliability and safeguard sensitive business information, the WAP581 supports both Wi-Fi Protected Access (WPA) Personal and Enterprise, encoding all your wireless transmissions with powerful encryption. In addition, 802.1X RADIUS authentication helps keep unauthorized users out.

Designed to scale smoothly as your organization grows, the access points feature controller-less Single Point Setup, which simplifies the deployment of multiple access points without additional hardware. With the Cisco WAP581 you can extend business-class wireless networking to employees and guests anywhere in the office, with the flexibility to meet new business needs for years to come.

Figure 1 shows a typical wireless access point configuration. Figures 2 and 3 show the front and back panels of the access point, respectively.

Figure 1. Typical Configuration

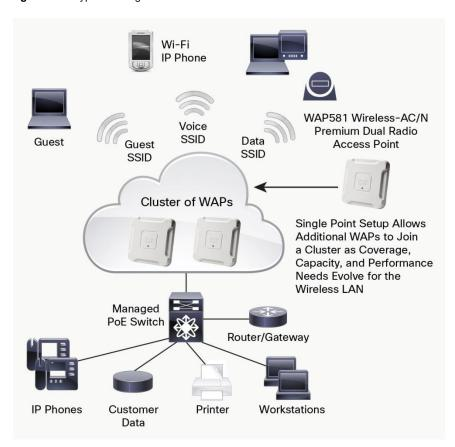


Figure 2. Front Panel of the WAP581 Wireless-AC Dual Radio Wave 2 Access Point with 2.5GbE LAN



Figure 3. Back Panel of the WAP581 Wireless-AC Dual Radio Wave 2 Access Point with 2.5GbE LAN



#### **Additional Features**

- Concurrent dual-band radio support offers up to 2.1 Gbps on a 5.0-GHz radio and 600 Mbps on a 2.4-GHz radio to use capacity and coverage most efficiently.
- Robust security, including WPA2, 802.1X with RADIUS secure authentication, and rogue access point detection, help protect sensitive business information.
- Wi-Fi Scheduler allows you to control your Wi-Fi network access during business and non-business hours.
- An integrated Wireless Packet Capture tool assists tech support in troubleshooting.
- Intelligent QoS prioritizes network traffic to help keep critical network applications running at top performance.
- Support for power-saving sleep mode and port control features help increase energy efficiency.
- Workgroup Bridge mode lets you expand your network by wirelessly connecting to a second Ethernet network.
- Support for IPv6 lets you deploy future networking applications and operating systems without costly upgrades.
- Sleek design with multiple internal antennas and a versatile mounting kit allows for installation on a ceiling, wall or desktop.
- Offers limited lifetime hardware warranty provides peace of mind.

# **Specifications**

Table 1 lists the specifications, package contents, and minimum requirements for the Cisco WAP581 Wireless-AC Dual Radio Wave 2 Access Point with 2.5GbE LAN.

 Table 1.
 WAP581 Wireless-AC/N Dual Radio Wave 2 Access Point with 2.5GbE LAN Specifications

Specifications	Description			
Standards	IEEE 802.11ac, 802.11a, 802.11n, 802.11g, 802.11b, 802.3af, 802.3u, 802.1X (security authentication), 802.1Q (VLAN), 802.1D (spanning tree), 802.11i (WPA2 security), 802.11e (wireless QoS), IPv4 (RFC 791), and IPv6 (RFC 2460)			
Cabling type	Category 5e or better			
Antennas	Internal antennas optimized for installation on a wall or ceiling			
Operating system	Linux Software			
Physical Interfaces				
Ports	2 GE ports - one 2.5G and second one 10/100/1000 Ethernet, with support for 802.3at at PoE; support is only for port 1			
Buttons	Reset button			
Lock slot	Slot for Kensington lock			
LEDs	One multifunction LED			
Physical Specifications				
Physical dimensions (H x W x D)	1.5 x 9.0 x 9.0 in. (38x 229 x 229 mm)			
Weight	3 lb (1.4kg)			
Network Capabilities				
VLAN support	Yes			
Number of VLANs	1 management VLAN plus 32 VLANs for SSIDs			
802.1X supplicant	Yes			
Service Set Identifier (SSID)-to- VLAN mapping	Yes			
Auto-channel selection	Yes			
Spanning tree	Yes			
Load balancing	Yes			
IPv6	Yes  ■ IPv6 host support  ■ IPv6 RADIUS, syslog, and Network Time Protocol (NTP)			
Layer 2	802.1Q-based VLANS, 32 active VLANS plus 1 management VLAN			
Security				
W-Fi Protected Access (WPA) and WPA2	Yes, including enterprise authentication			
Access control	Yes, management access control list (ACL) plus MAC ACL			
Secure management	Secure HTTP (HTTPS)			
SSID broadcast	Yes			
Rogue access point detection	Yes			
<b>Mounting and Physical Security</b>				
Multiple mounting options	Mounting bracket included for easy ceiling or wall mounting			
Physical security lock	Kensington lock slot			
Quality of Service				
QoS	Wi-Fi Multimedia and Traffic Specification (WMM TSPEC) and client QoS			

Specifications	Description						
Performance	Performance						
Wireless throughput	Up to 2.8-Gbps data	Up to 2.8-Gbps data rate (real-world throughput varies)					
Recommended user support	Up to 200 connective users; 50 active users per radio						
Multiple Access Point Manageme	Multiple Access Point Management						
Single Point Setup	Yes						
Number of access points per cluster	16	16					
Active clients per cluster	960	960					
Configuration							
Web user interface	Built-in web user inte	Built-in web user interface for easy browser-based configuration (HTTP and HTTPS)					
Management							
Management protocols	Web browser, Simpl	e Network Managem	ent Protocol (SNMP) v	3, and Bonjour			
Remote management	Yes						
Event logging	Local, remote syslog	, and email alerts					
Network diagnostics	Logging and packet	Logging and packet capture					
Web firmware upgrade	Firmware upgradable through web browser; imported or exported configuration file						
Dynamic Host Configuration Protocol (DHCP)	DHCP client						
IPv6 host	Yes						
HTTP redirect	Yes						
Wireless							
Frequency	Dual concurrent radios (2.4 and 5 GHz)						
Radio and modulation type	Dual radio, orthogonal frequency division multiplexing (OFDM) IEEE 802.11a/n: OFDM (BPSK/QPSK/16QAM/64QAM/256QAM) IEEE 802.11ac: OFDM (BPSK/QPSK/16QAM/64QAM/256QAM)						
WLAN	802.11n/ac 4 x 4 MU-MIMO at 5 GHz and 3 x 3 MIMO on 2.4 GHz 21 for 20-MHz bandwidth; 9 for 40-MHz bandwidth; 4 for 80-MHz bandwidth 11 for 20-MHz bandwidth; 7 for 40-MHz bandwidth 802.11 dynamic frequency selection (DFS)						
Data rates supported	IEEE 802.11b: DSSS (1/2/5.5/11) IEEE 802.11g: OFDM (6/9/12/18/24/36/48/54) IEEE 802.11n: Refer to the entries for this standard later in this list) IEEE 802.11b: 12.94 MHz IEEE 802.11g: 24.49 MHz IEEE 802.11n MCS0 (HT20): 27.44 MHz IEEE 802.11n MCS0 (HT40): 36.18 MHz IEEE 802.11b: 29.76 dBm IEEE 802.11g: 29.24 dBm IEEE 802.11n MCS0 (HT20): 29.25 dBm IEEE 802.11n MCS0 (HT20): 29.25 dBm IEEE 802.11n MCS0 (HT40): 23.81 dBm						
Frequency band and operating	Frequency Band	Channel No.	Frequency	Channel No.	Frequency		
channels	2400~2483.5MHz	1	2412 MHz	7	2442 MHz		
		2	2417 MHz	8	2447 MHz		
		3	2422 MHz	9	2452 MHz		
		4	2427 MHz	10	2457 MHz		
		5	2432 MHz	11	2462 MHz		
		6	2437 MHz	-	-		
			2101 111112				

Specifications	Description			
	Frequency Band	Channel No.	Frequency	Channel No.
	5150- to 5250-	36	5180 MHz	44
	MHz Band 1	38	5190 MHz	46
		40	5200 MHz	48
		42	5210 MHz	-
		52	5260 MHz	60
		54	5270 MHz	62
	5250- to 5350- MHz Band 2	56	5280 MHz	64
		58	5290 MHz	-
		100	5500 MHz	112
		102	5510 MHz	116
		104	5520 MHz	132
	5470- to 5725-	106	5530 MHz	134
	MHz Band 3	108	5540 MHz	136
		110	5550 MHz	140
		149	5745 MHz	157
		151	5755 MHz	159
	5725- to 5850-	153	5765 MHz	161
	MHz Band 4	155	5775 MHz	165
Transmitted output power	**802.11g: 20.0 +/- **802.11g: 17.0 +/- **802.11n(HT20): ** **802.11n(HT20): ** **802.11n(HT40): ** **802.11a: 22.0 +/- **802.11a: 22.0 +/- **802.11ac(VHT20)* **802.11ac(VHT40)* **802.11ac(VHT40)* **802.11ac(VHT40)* **802.11ac(VHT40)* **802.11ac(VHT80)* **802.11ac(VHT80)* **802.11ac(VHT20)* **802.11ac(VHT20)* **802.11ac(VHT20)* **802.11ac(VHT40)* **802.11ac(VHT40)* **802.11ac(VHT80)* **802.11ac(VHT80)* **802.11ac(VHT80)* **802.11ac(VHT80)* **802.11ac(VHT80)* **802.11ac(VHT80)* **802.11ac(VHT80)* **802.11ac(VHT20)* **802.11ac(VHT20)* **802.11ac(VHT20)* **802.11ac(VHT20)* **802.11ac(VHT40)* **802.11ac(VHT80)*	- 1.5 dBm @ CH6, al - 1.5 dBm@ CH6, 6 l - 1.5 dBm@ CH6, 6 l - 1.5 dBm@ CH6, 54 20.0 +/- 1.5 dBm@ C 17.0 +/- 1.5 dBm@ C 16.0 +/- 1.5 dBm@ C - 5250 MHz) - 2 dBm @ 6 Mbps - 2 dBm @ 54 Mbps 0): 22.0 +/- 2 dBm @ 0): 21.0 +/- 2 dBm @ 0): 21.0 +/- 2 dBm @ 0): 20.0 +/- 2 dBm @ 0): 20.0 +/- 2 dBm @ 0): 14.0 +/- 2 dBm @ 0): 20.0 +/- 2 dBm @ 0): 22.0 +/- 2 dBm @ 0): 21.0 +/- 2 dBm @ 0): 20.0 +/- 2 dBm @ 0): 20.0 +/- 2 dBm @	Mbps Mbps Mbps Mbps CH6, MCS0 CH6, MCS7 CH6, MCS7 CH6, MCS7 MCS0 MCS8 MCS0 MCS9 MCS9 MCS0 MCS9 MCS0 MCS9 MCS0 MCS9 MCS0 MCS8 MCS0 MCS9 MCS0 MCS8 MCS0 MCS9 MCS0 MCS0 MCS8	MHz)

Specifications	Description			
Wireless isolation	Wireless isolation between clients			
External antennas	None			
Internal antennas	4 Internal fixed PIFA antenna			
Antenna gain in dBi	3.61 dBi @2.4 GHz; 6.23 dBi @5 GHz			
Receiver sensitivity	2.4 GHz  • 802.11b: -86 dBm @ 11Mbps  • 802.11g: -73 dBm @ 54 Mbps  • 802.11n(HT20): -71 dBm @ MCS7  • 802.11n(HT40): -67 dBm @ MCS7  5GHz  • 802.11a: -90 dBm @ 6 Mbps  • 802.11a: -74 dBm @ 54 Mbps  • 802.11ac(VHT20): -66 dBm @ MCS8  • 802.11ac(VHT40): -62 dBm @ MCS9  • 802.11ac(VHT80): -58 dBm @ MCS9			
Wireless distribution system (WDS)	Yes			
Fast roaming	Yes			
Multiple SSIDs	16 per radio			
Wireless VLAN map	Yes			
WLAN security	Yes			
Wi-Fi Multimedia (WMM)	Yes, with unscheduled automatic power save			
Operating Modes				
Access point	Access point mode, Wireless Domain Services (WDS) bridging, and Workgroup Bridge mode			
Environmental				
Power options	IEEE 802.3at/af Ethernet switch Cisco power injector: SB-PWR-INJ2-xx Cisco power adapter: SB-PWR-48v-xx Peak power: 18 watts			
Compliance	Safety:  UL 60950-1  CAN/CSA-C22.2 No. 60950-1  IEC 60950-1  EN 60950-1  Radio approvals:  FCC Part 15.247, 15.407  RSS-210 (Canada)  EN 300.328, EN 301.893 (Europe)  AS/NZS 4268.2003 (Australia and New Zealand)  EMI and susceptibility (Class B):  FCC Part 15.107 and 15.109  ICES-003 (Canada)  EN 301.489-1 and -17 (Europe)			
Operating temperature	32 to 104°F) (0 to 40°C)			
Storage temperature	-4 to 158°F (-20 to 70°C)			
Operating humidity	10 to 85% noncondensing			
Storage humidity	5 to 90% noncondensing			
System memory	256-MB RAM 128-MB flash			

#### **Specifications** Description **Package Contents** • WAP581 Wireless-AC/N Dual Radio Wave 2 Access Point with 2.5GbE LAN • Ceiling and wall-mounting kit • Quick-start guide • Ethernet network cable **Minimum Requirements** • Switch or router with PoE support, PoE injector, or 48V/1.25A AC power adapter • Web-based configuration: web browser and FindIT Network Management Software Warranty Access point Limited lifetime Data rates supported 802.11a: 6, 9, 12, 18, 24, 36, 48, and 54 Mbps 802.11g: 1, 2, 5.5, 6, 9, 11, 12, 18, 24, 36, 48, and 54 Mbps 802.11n data rates (2.4 GHz and 5 GHz): $GI^{[2]} = 800 \text{ ns}$ GI = 400 ns20-MHz Rate 40-MHz Rate 20-MHz Rate 40-MHz Rate MCS Index[1] (Mbps) (Mbps) (Mbps) (Mbps) 6.5 13.5 7.2 15 1 13 27 14.4 30 2 19.5 40.5 21.7 45 26 54 28.9 60 3 4 43.3 39 81 90 5 52 108 57.8 120 6 58.5 121.5 65 135 7 65 135 72.2 150 8 27 14.4 13 30 9 26 54 28.9 60 10 39 81 43.3 90 11 52 108 57.8 120 86.7 12 78 162 180 115.6 13 104 216 240 130 270 14 117 243 15 130 270 144.4 300 40.5 21.7 45 16 19.5 17 43.3 90 39 81 18 58.5 121.5 65 135 86.7 19 78 162 180 20 117 243 130 270 21 156 324 173.3 360

**Note:** Depending on the part number (refer to Table 2), one or more of the bands in this table may not be available in the product because of national regulations.

364.5

195

216.7

405

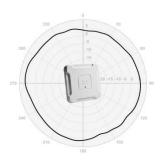
175.5

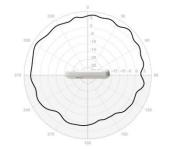
22


**Note:** Table 1 shows the maximum capability of the hardware. The transmit power may be reduced to comply with local regulatory requirements.

# Signal Coverage Patterns

Radiation Pattern for 2.4GHz Antennas



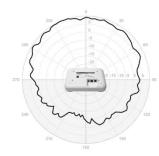




Radiation Pattern for 5GHz Antennas







# **Ordering Information**

Table 2 shows the product part numbers and descriptions to make ordering easier.

 Table 2.
 Product Ordering Information

Part Number	Description
WAP581-A-K9	Cisco WAP581 Wireless-AC Dual Radio Wave 2 Access Point with 2.5GbE LAN (United States)
WAP581-C-K9	Cisco WAP581 Wireless-AC Dual Radio Wave 2 Access Point with 2.5GbE LAN (China)
WAP581-E-K9	Cisco WAP581 Wireless-AC Dual Radio Wave 2 Access Point with 2.5GbE LAN (Europe, EU region, United Kingdom, HK, Thailand, UAE, Turkey, South Africa, Vietnam, Saudi Arabia)
WAP581-K-K9	Cisco WAP581 Wireless-AC Dual Radio Wave 2 Access Point with 2.5GbE LAN (Korea)
WAP581-B-K9	Cisco WAP581 Wireless-AC Dual Radio Wave 2 Access Point with 2.5GbE LAN (Canada, Argentina, Colombia, Mexico)
WAP581-I-K9	Cisco WAP581 Wireless-AC Dual Radio Wave 2 Access Point with 2.5GbE LAN (India, Chile, Malaysia, Singapore, Philippines, Brazil)
WAP581-N-K9	Cisco WAP581 Wireless-AC Dual Radio Wave 2 Access Point with 2.5GbE LAN (Australia/New Zealand)

# Cisco Limited Lifetime Warranty for Cisco Small Business Products

This Cisco Small Business product comes with a limited lifetime hardware warranty. Product warranty terms and other information applicable to Cisco products are available on the Cisco Product Warranties webpage.

## Cisco Small Business Support Service

This optional service offers affordable, 3-year, peace-of-mind coverage. This subscription-based, device-level service helps you protect your investment and derive maximum value from Cisco Small Business products.

Delivered by Cisco and backed by your trusted partner, this comprehensive service includes software updates, extended access to the Cisco Small Business Support Center, and expedited hardware replacement, if you need it.

#### Cisco Capital

## Financing to Help You Achieve Your Objectives

Cisco Capital<sup>®</sup> can help you acquire the technology you need to achieve your objectives and stay competitive. We can help you reduce CapEx. Accelerate your growth. Optimize your investment dollars and ROI. Cisco Capital financing gives you flexibility in acquiring hardware, software, services, and complementary third-party equipment. And there's just one predictable payment. Cisco Capital is available in more than 100 countries. Learn more.

#### For More Information

For more information about Cisco Small Business products and solutions, visit the Cisco Small Business Technology webpage or the product page.



Americas Headquarters Cisco Systems, Inc. San Jose, CA Asia Pacific Headquarters Cisco Systems (USA) Pte. Ltd. Singapore Europe Headquarters Cisco Systems International BV Amsterdam, The Netherlands

 $Cisco\ has\ more\ than\ 200\ offices\ worldwide.\ Addresses,\ phone\ numbers,\ and\ fax\ numbers\ are\ listed\ on\ the\ Cisco\ Website\ at\ www.cisco.com/go/offices.$ 

Cisco and the Cisco logo are trademarks or registered trademarks of Cisco and/or its affiliates in the U.S. and other countries. To view a list of Cisco trademarks, go to this URL: www.cisco.com/go/trademarks. Third party trademarks mentioned are the property of their respective owners. The use of the word partner does not imply a partnership relationship between Cisco and any other company. (1110R)

Printed in USA C78-738872-01 09/17