


G2206P-4-63W

6GE Cloud Managed Switch With 4-Port PoE



G2206P-4-63W

6GE Cloud Managed Switch With 4-Port PoE

Products Description

G2206P-4-63W is a smart cloud-managed PoE switch independently designed by IP-COM. The switch provides 4 gigabit standard PoE ports with a maximum PoE power output of 58 W. Besides, the switch can be managed through both the IP-COM ProFi Cloud web UI and ProFi App, realizing easy and efficient network maintenance at a lower cost.



Key Feature

- Compliant with IEEE 802.3, IEEE 802.3u, IEEE 802.3ab, IEEE 802.3x, IEEE 802.3z, IEEE 802.3af/at, IEEE 802.1q standards
- $4 \times 10/100/1000$ Base-T Ethernet ports (PoE & Data), $2 \times 10/100/1000$ Base-T uplink ports (Data)
- 2 K MAC address table and MAC address auto learning
- IEEE 802.3x full-duplex flow control and half-duplex backpressure flow control
- 12 Gbps switching fabric for non-blocking line-speed forwarding
- Maximum PoE output of a single port: 30 W, Total PoE output of the switch: 58 W
- ProFi Cloud web UI and ProFi App management
- 250 m network extension, PoE management, QVLAN, VLAN transparent transmission, traffic statistics, loop guard, DHCP Snooping and MAC address binding

Main Features



Cloud Management

The switch can be managed through both the IP-COM ProFi Cloud web UI and ProFi App. You can scan the QR codes on the switches to add them in batches for cloud management. The cloud platform will automatically generate a visible network topology for you to view the operation status of each device in a project anytime and anywhere.



Remote PoE Restart

PoE power supply of ports can be remotely restarted through the CloudFi App, solving the problem of fake crash of cameras in security scenarios.



Double Uplink Ports

The switch provides 2 gigabit uplink Ethernet ports, satisfying various cascading scenarios.



Abundant Management Features

The switch offers network extension up to 250 m, QVLAN, VLAN transparent transmission, traffic statistics, loop guard, MAC address binding, DHCP Snooping and other functions, suitable for various scenarios of network deployment.

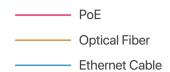
Specifications

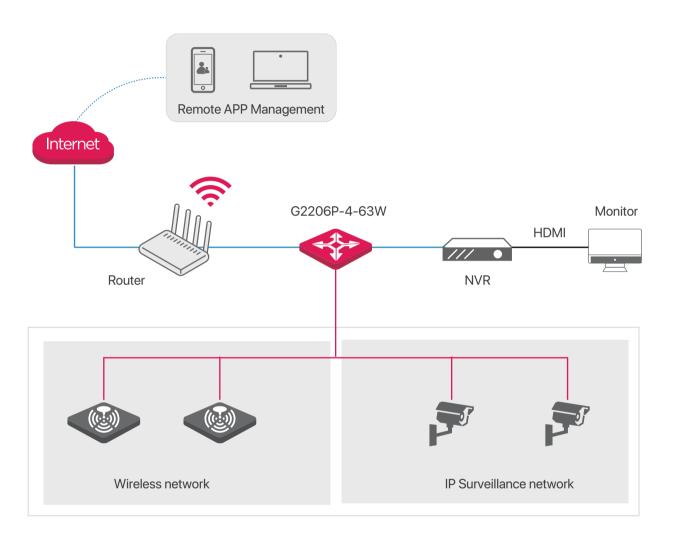
Product information	
Model	G2206P-4-63W
Hardware Specifications	
Network Standards	IEEE 802.3, IEEE 802.3u, IEEE 802.3ab, IEEE 802.3x, IEEE 802.3z, IEEE 802.1q, IEEE802.3af, IEEE802.3at
MTBF	≥30,000 hours
LED Indicators	One Link/Act LED indicator for each port One PWR LED indicator for each device One SYS LED indicator for each device
Ports	$4 \times 10/100/1000$ Base-T Ethernet ports (PoE & Data) $2 \times 100/1000$ Base-T Ethernet port (Data)
Lightning Protection	≥6KV
Forwarding Mode	Store-and-forward
Switching Capacity	12Gbps
Forwarding Rate	8.9Mpps
MAC Address Table	2K
PoE Power Supply	IEEE 802.3af/at standards PoE power supply on ports 1-4 Voltage of cores 1, 2, 4, 5 is +, and cores 3, 6, 7, 8 is -
Input Voltage	AC: 100-240V 50/60Hz
Dimensions (L*W*H)	100 mm × 100 mm × 26 mm
Total Power Consumption	Total power consumption: <63 W Maximum PoE output: 58 W
Environment	Operating temperature: 0°C - 45°C Storage temperature: -40°C - 70°C Operating humidity: (10% - 90%) RH, non-condensing Storage humidity: (5% - 90%) RH, non-condensing
Certificates	FCC, CE, RoHS

Specifications

Software Features	
PoE Management	Support dynamic display of PoE consumption power and PoE remaining power Support PoE ports on and off
Security Features	Support whitelist binding of MAC addresses, ports and VLAN
VLAN	Support VLAN transparent transmission Support IEEE 802.1q VLAN
DHCP	Support DHCP Client Support DHCP Snooping
Port Properties	Support port flow control Support port isolation Support N:1 port mirroring Support port statistics of received and transmitted packets, conflict packets and CRC error packets
Rate Limit	Support ingress and egress rate limits on ports
Loop Guard	Support loop guard on each port
Storm Control	Support storm control on ports
Upgrade, Import and Export	Support HTTP upgrade Support configuration import and export
Management and Maintenance	Support ProFi App management Support ProFi Cloud web UI management Support local web UI management Support ping test

Typical Application









IP-COM NETWORKS CO.,LTD.

Tower E3, No.1001, Zhongshanyuan Road, Nanshan District, Shenzhen, China. 518052 Service: info@ip-com.com.cn Inquiry: marketing@ip-com.com.cn Tel: +86-755-27653089